Commercial and industrial renewable energy demand

C&I renewable energy offtake agreement demand outlook

Aaron Barr | October 2019







About Wood Mackenzie

We provide commercial insight and access to our experts leveraging our integrated proprietary metals, energy and renewables research platform

Wood Mackenzie is ideally positioned to support consumers, producers and financers of the new energy economy.

- Acquisition of MAKE and Greentech Media (GTM)
- Leaders in renewables, EV demand and grid-connected storage
- Over 500 sector-dedicated analysts and consultants globally, including 75 specifically to power and renewables
- Located close to clients and industry contacts





About Analyst: Aaron Barr



Aaron Barr Principal Consultant

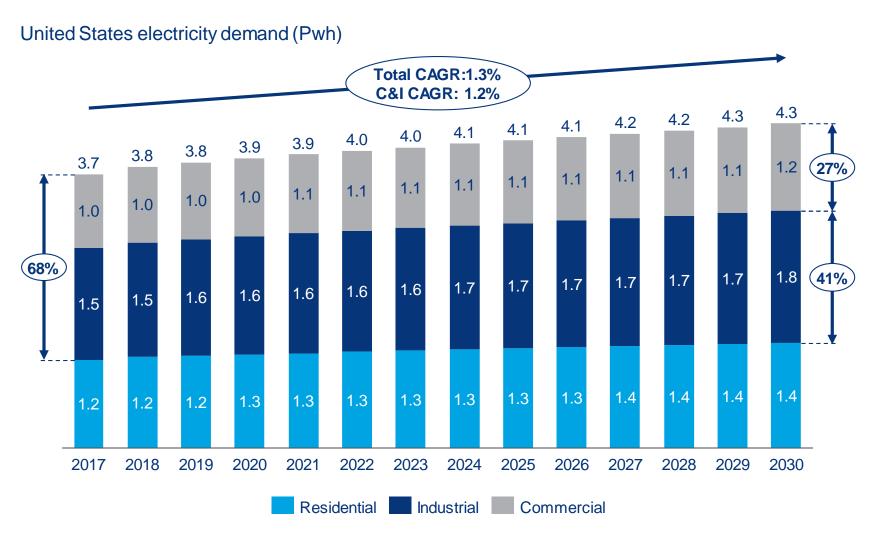
- » Expertise in wind O&M, wind turbine technology, market assessment and financial analysis
- » 6 years with Wood Mackenzie
 - » Lead author for multiple Research reports:
 - » Global Wind Energy Turbine Trends Market Report
 - » Global Wind Energy Operations and Maintenance Sector Report
 - » Global Renewable Energy Levelized Cost of Electricity (LCOE) Research Note
 - » Principal consultant on over 50 consulting projects:
- » 9 years with GE wind energy in various engineering leadership roles
 - » Wind turbine conceptual design, advanced micrositing and reliability engineering
- » BS in Mechanical Engineering, Virginia Tech
- » MBA from University of North Carolina, Chapel Hill
- » Located in Greenville, SC, USA

1.	Market environment for Co	&I renewable	enerav	demand	
••				demand	



United States electricity demand will continue to be driven by C&I sector

C&I segment will continue to serve as a critical client set for foreseeable future



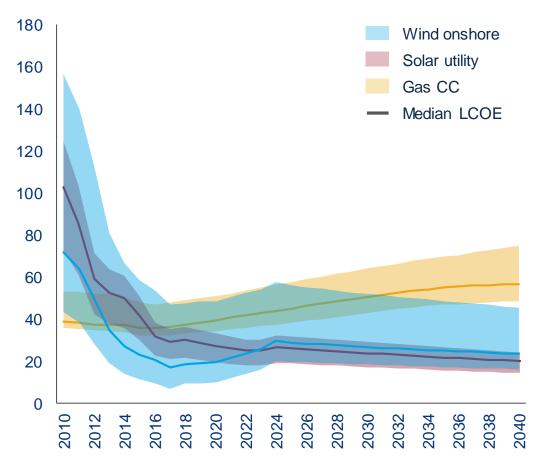
- C&I segments comprise ~70% of US electricity demand
- Industrial efficiency increasing 177 workers in 2019 have equal output as 1,000 in 1950*
- Electrification within energy intensive industries driving some power growth
- Growth in concentrated power demand from data centers
- Services economy driving commercial growth and differentiation based on sustainability



Levelised Cost of Energy (LCOE) and Net Cost of New Entry (NetCONE) outlook

New analytic measures, such as NetCONE, point to solar leadership to meet future power demand

US LCOE range & medians (2018 \$/MWh)



Note: LCOE lines represent medians

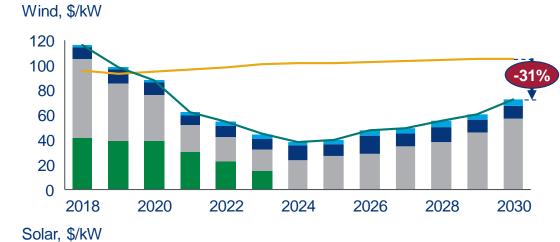
Ranges represent US ranges for utility-scale projects

NetCONE analysis derived from H1 Federal Carbon Case

Source: Wood Mackenzie



Scarcity revenue





Tax credits

Net revenue

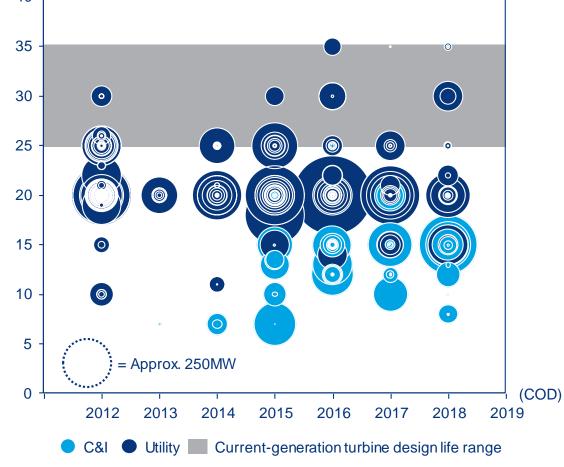


Long-term power price to rise significantly in all major wholesale markets

Increases drive hedging interest from buyers and assuage developer fears over short tenors and merchant tails

Average wholesale power price forecast for US ISOs, 2019 to 2040 (USD/MWh) 65 60 55 50 45 40 +144% SPP 35 30 **ERCOT** 25 20 15 ISO-NE MISO **ERCOT**

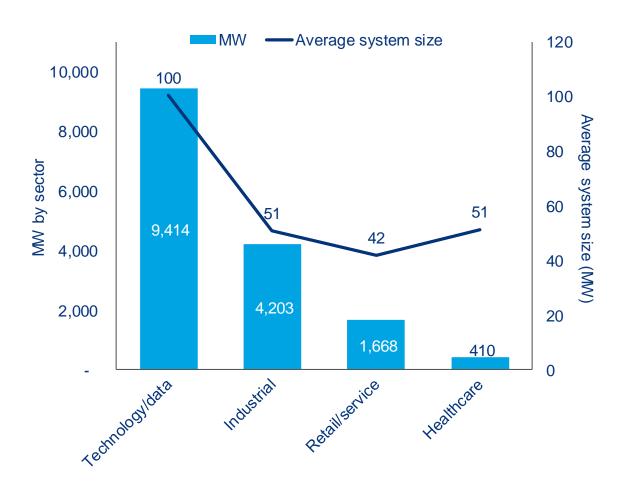
Utility and C&I contracts by term length, COD and size, 2012 to 2018 (years in term)



Support for renewables is surging across the C&I sector

Peer pressure building as RE100 ranks grow, mirroring new entrant activity

Renewable C&I capacity, operational and in-development



Cumulative RE100 signatories by year

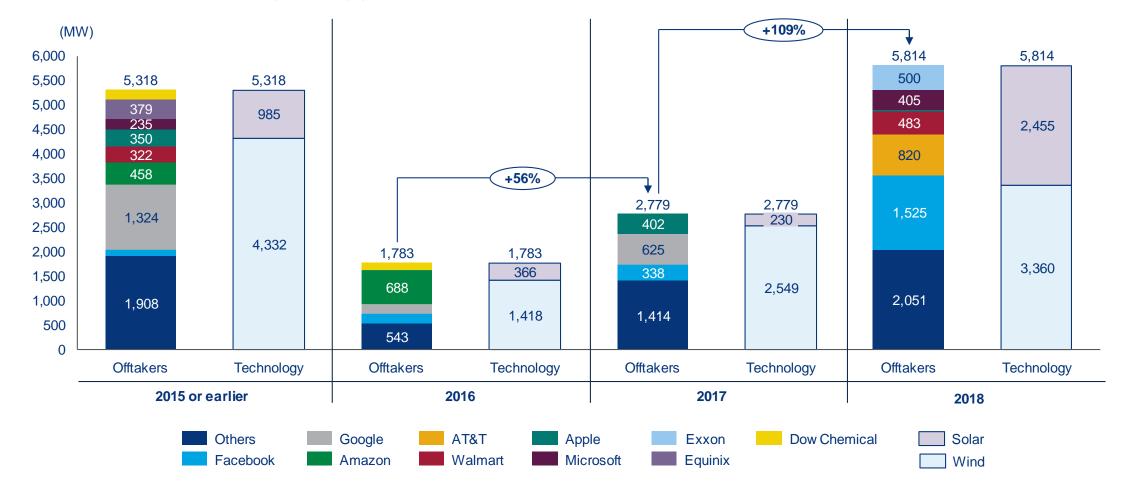




Top 10 solar and wind C&I offtakers by procurement year

Substantial increase in C&I deals YoY takes place as PTC phaseout loom and Section 201 tariff scare abates

Select solar vs. wind C&I capacity deals by year of offtake announcement

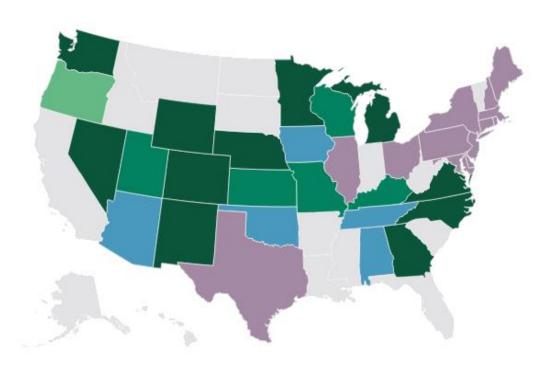




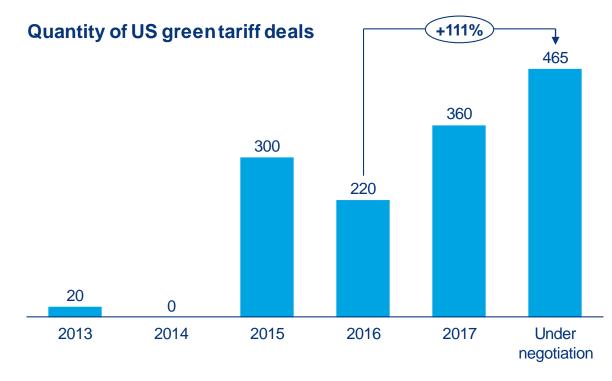
Many C&I customers in regulated markets can't buy VPPAs, Green Tariffs are an option

Utility engagement in the renewables sector is increasing, with green tariffs the latest product on tap





Green tariffs in place, deals executed	Singular green tariff transactions		
Green tariffs in place, no deals	Retail choice available		
Considering green tariff (at PUC level)	No large scale RE access		



- Green tariffs provide hedge against increasing power prices.
- US green tariff programs remain in their infancy but provide option to smaller and less sophisticated C&I RE buyers
- Utility engagement is critical, particularly in regulated markets

Source: REBA 9

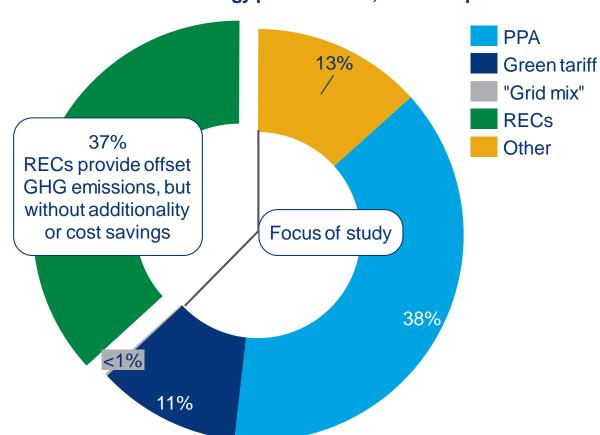
C&I renewable energy demand forecast overview



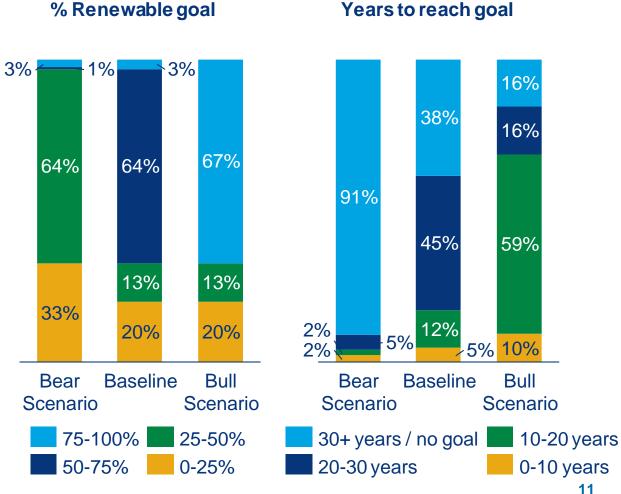
Scenario analysis of F1000 demand, considers RE goals, adoption rates and REC use

Analysis considered every company in the F1000, including stated and expected renewable energy goals

Global renewable energy procurement, CDP companies



Behavior of Fortune 1000 companies – number of companies

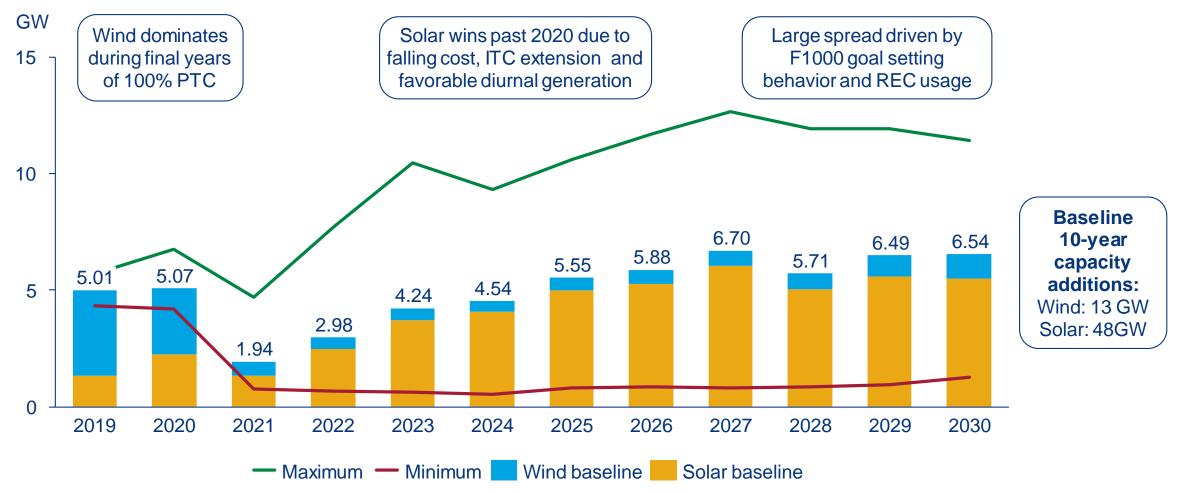


Note: CDP is Carbon Disclosure Project

Additional capacity to meet C&I demand - forecast and potential range

Wind is the best option in near-term due to PTC, solar expected to be preferred C&I supply for long-term

Wind v. solar forecast for C&I demand, 2018-2030 (GW)







Click to add source note



License

Ownership Rights

All reports are owned by Wood Mackenzie, protected by United States Copyright and international copyright/intellectual property laws under applicable treaties and/or conventions. User agrees not to export any report into a country that does not have copyright/intellectual property laws that will protect Wood Mackenzie's rights therein.

Grant of License Rights

Wood Mackenzie, hereby grants user a personal, non-exclusive, non-refundable, non-transferable license to use the report for research purposes only pursuant to the terms and conditions of this agreement. Wood Mackenzie retains exclusive and sole ownership of each report disseminated under this agreement. User agrees not to permit any unauthorized use, reproduction, distribution, publication or electronic transmission of any report or the information/forecasts therein without the express written permission of Wood Mackenzie. Users purchasing this report may make a report available to other persons from their organization at the specific physical site covered by the agreement, but are prohibited from distributing the report to people outside the organization, or to other sites within the organization.

Disclaimer of Warranty and Liability

Wood Mackenzie has used its best efforts in collecting and preparing each report.

Wood Mackenzie its employees, affiliates, agents, and licensors do not warrant the accuracy, completeness, correctness, non-infringement, merchantability, or fitness for a particular purpose of any reports covered by this agreement. Wood Mackenzie, its employees, affiliates, agents, or licensors shall not be liable to user or any third party for losses or injury caused in whole or part by our negligence or contingencies beyond Wood Mackenzie's control in compiling, preparing or disseminating any report or for any decision made or action taken by user or any third party in reliance on such information or for any consequential, special, indirect or similar damages, even if Wood Mackenzie was advised of the possibility of the same. User agrees that the liability of Wood Mackenzie, its employees, affiliates, agents and licensors, if any, arising out of any kind of legal claim (whether in contract, tort or otherwise) in connection with its goods/services under this agreement shall not exceed the amount you paid to Wood Mackenzie for use of the report in question.



Europe +44 131 243 4400 Americas +1 713 470 1600 Asia Pacific +65 6518 0800

Email <u>contactus@woodmac.co</u>

Website www.woodmac.com

Wood Mackenzie™, a Verisk business, is a trusted intelligence provider, empowering decision-makers with unique insight on the world's natural resources. We are a leading research and consultancy business for the global energy, power and renewables, subsurface, chemicals, and metals and mining industries. For more information visit: woodmac.com

WOOD MACKENZIE is a trademark of Wood Mackenzie Limited and is the subject of trademark registrations and/or applications in the European Community, the USA and other countries around the world.

